Introduction to Parallel Computing (CMSC416 / CMSC616)





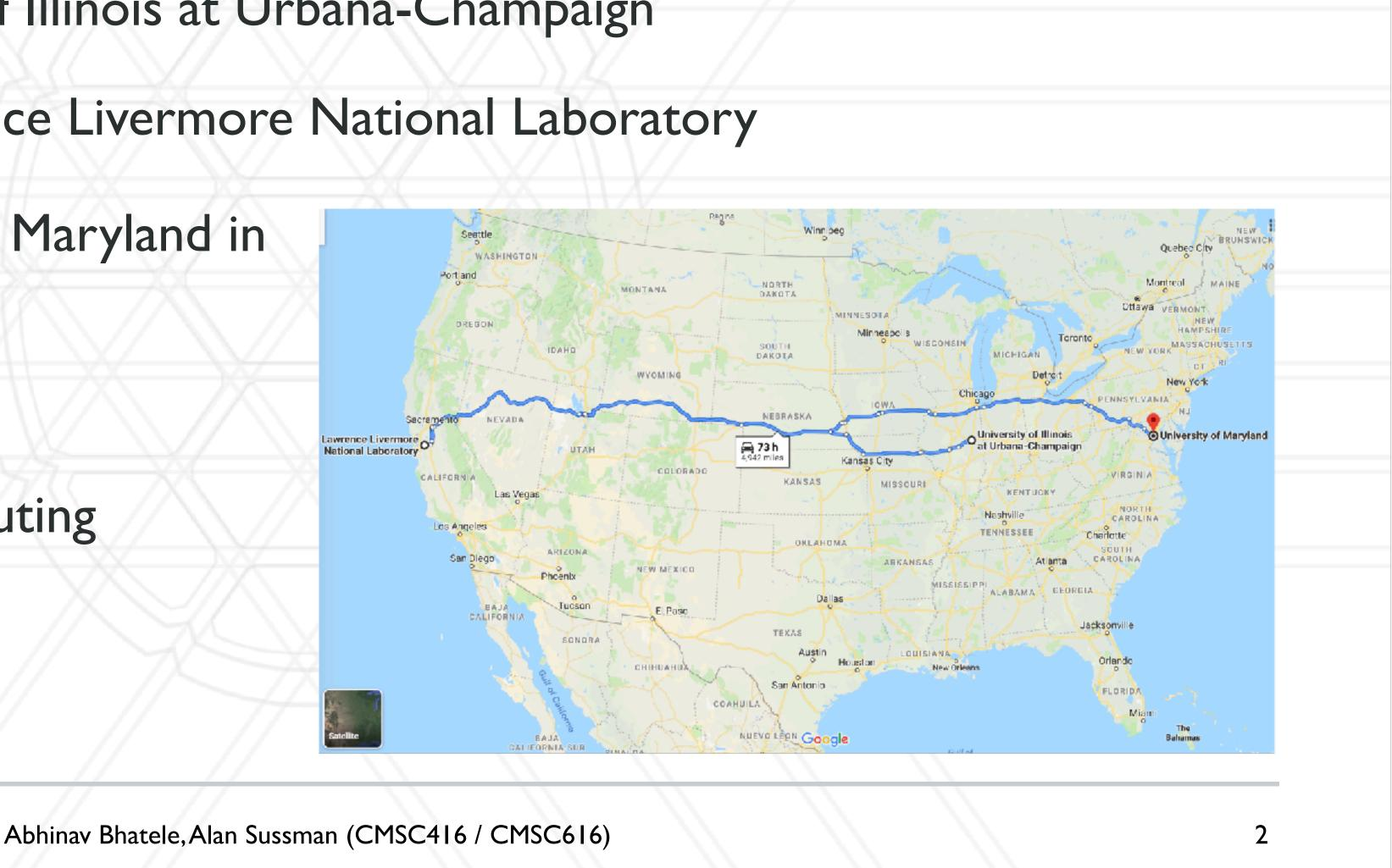


Abhinav Bhatele, Alan Sussman

About the instructor — Dr. Bhatele

- Ph.D. from the University of Illinois at Urbana-Champaign
- Spent eight years at Lawrence Livermore National Laboratory
- Started at the University of Maryland in 2019
- Research areas:
 - High performance computing
 - Distributed AI





About the instructors — Dr. Sussman

- Professor at UMD for >20 years, research scientist before that
 - Research is in high performance parallel and distributed computing
- Currently Associate Chair for Undergraduate Education
- Recently returned from a rotation at the National Science Foundation as a program director, in the Office of Advanced Cyberinfrastructure





Introductions



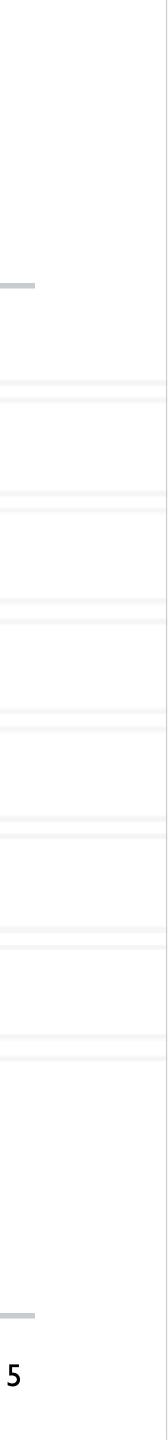
- Junior/Senior/Graduate student
- Something interesting/unique about yourself
- (optional) Why this course?



This course is

- An introduction to parallel computing
- 416: Upper Level CS Coursework / General Track / Area 1: Systems
- 616: Qualifying course for MS/PhD: Computer Systems
- Work expected:
 - Five to six programming assignments
 - Three to four quizzes (no advance notice)
 - Midterm exam: in class on October 24 (tentative)
 - Final exam: TBA





Course topics

- Introduction to parallel computing (I week)
- Parallel algorithm design (2 weeks)
- Distributed memory parallel programming (3 weeks)
- Performance analysis and tools (2 weeks)
- Shared-memory parallel programming (I week)
- GPU programming (I week)
- Parallel architectures and networks (I week)
- Parallel simulation codes (2 weeks)







Abhinav Bhatele, Alan Sussman (CMSC416 / CMSC616)

6

Tools we will use for the class

- - https://www.cs.umd.edu/class/fall2024/cmsc416
- Programming assignment submissions on gradescope
- Quizzes on ELMS
- Discussions: Piazza
 - https://piazza.com/umd/fall2024/cmsc416cmsc616
- If you want to contact the course staff outside of piazza, send an email to: cmsc416@cs.umd.edu



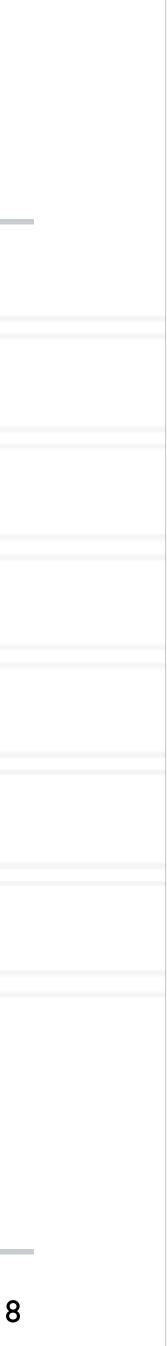
• Syllabus, lecture slides, programming assignment descriptions on course website:



Zaratan accounts

- Zaratan is the UMD DIT cluster we'll use for the programming assignments
- You should receive an email when your account is ready for use
- Helpful resources:
 - <u>https://hpcc.umd.edu/hpcc/help/usage.html</u>
 - <u>https://missing.csail.mit.edu</u>
 - https://www.cs.umd.edu/~mmarsh/books/cmdline/cmdline.html
 - https://www.cs.umd.edu/~mmarsh/books/tools/tools.html





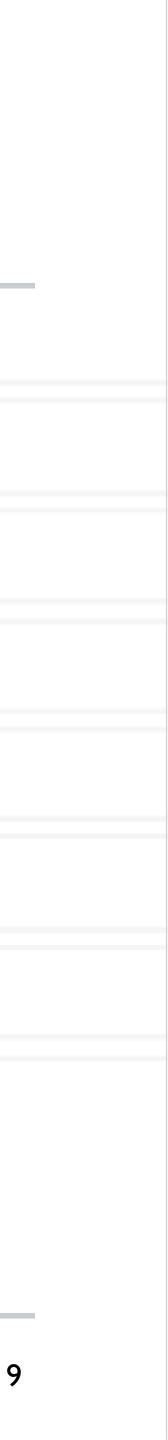
Programming assignments

• You can write and debug most of your assignment locally:

- Use a virtual linux box
- Docker containers
- MacOS: use macports or homebrew
- On zaratan:
 - You can use VSCode








Excused absence

Any student who needs to be excused for an absence from a single lecture, due to a medically necessitated absence shall make a reasonable attempt to inform the instructor of his/her illness prior to the class. Upon returning to the class, present the instructor with a self-signed note attesting to the date of their illness. Each note must contain an acknowledgment by the student that the information provided is true and correct. Providing false information to University officials is prohibited under Part 9(i) of the Code of Student Conduct (V-1.00(B) University of Maryland Code of Student Conduct) and may result in disciplinary action.

Self-documentation may not be used for Major Scheduled Grading Events (midterm and final exams) and it may only be used for one class meeting during the semester. Any student who needs to be excused for a prolonged absence (two or more consecutive class meetings), or for a Major Scheduled Grading Event, must provide written documentation of the illness from the Health Center or from an outside health care provider. This documentation must verify dates of treatment and indicate the timeframe that the student was unable to meet academic responsibilities. In addition, it must contain the name and phone number of the medical service provider to be used if verification is needed. No diagnostic information will ever be requested.





Use of LLMs

You can use LLMs such as ChatGPT as you would use Google for research. However, you cannot generate your solutions only using ChatGPT. You must demonstrate independent thought and effort.

If you use ChatGPT for anything class related, you must mention that in your answer/report. Please note that LLMs provide unreliable information, regardless of how convincingly they do so. If you are going to use an LLM as a research tool in your submission, you must ensure that the information is correct and addresses the actual question asked.



Abhinav Bhatele, Alan Sussman (CMSC416 / CMSC616)

What is parallel computing?

- Serial or sequential computing: doing a task in sequence on a single processor
- Parallel computing: breaking up a task into sub-tasks and doing them in parallel (concurrently) on a set of processors (often connected by a network)
- Some tasks do not need any communication: embarrassingly parallel





What is parallel computing?

- Does it include:
 - Grid computing: processors are dispersed geographically
 - Distributed computing: processors connected by a network
 - Cloud computing: on-demand availability, typically pay-as-you-go model
- Does it include:
 - Superscalar processors
 - Vector processors
 - Accelerators (GPUs, FPGAs)

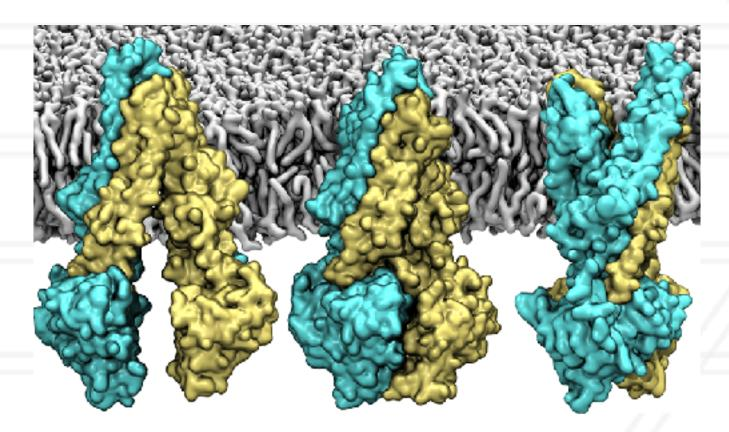




The need for parallel computing or HPC

HPC stands for High Performance Computing

Drug discovery



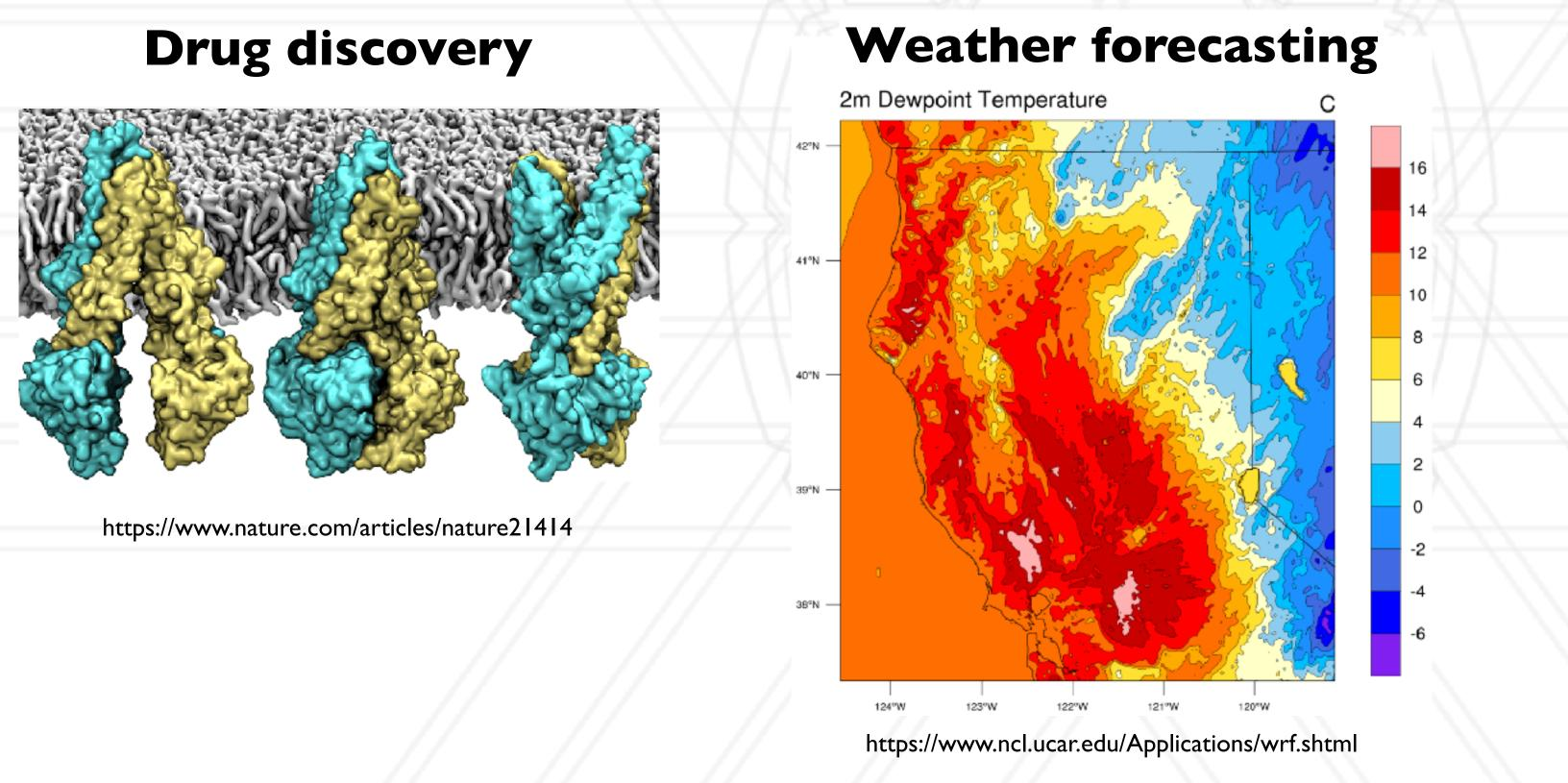
https://www.nature.com/articles/nature21414



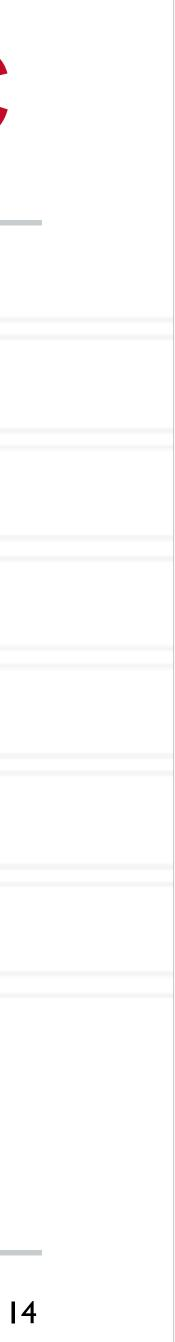


The need for parallel computing or HPC

HPC stands for High Performance Computing

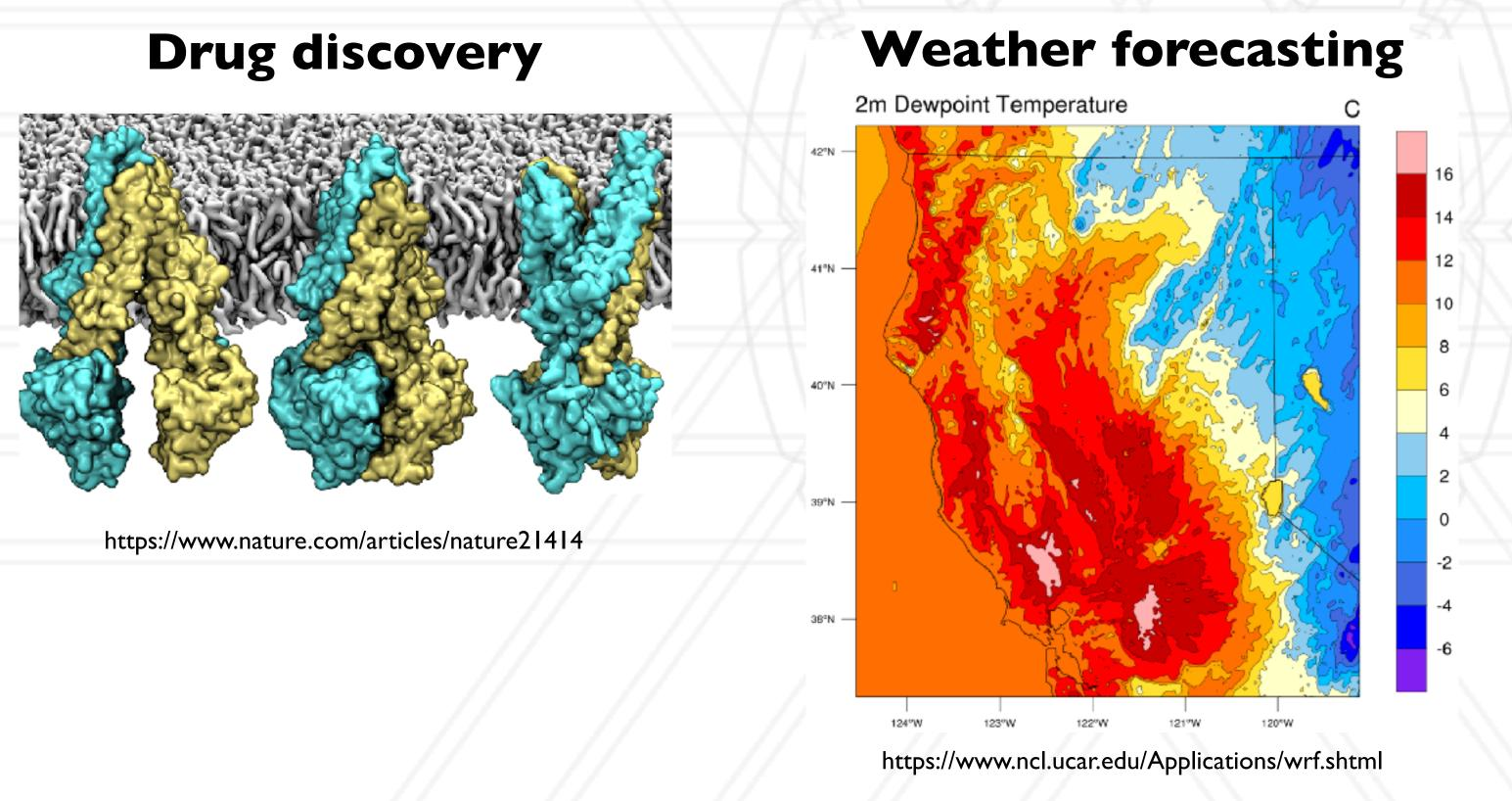






The need for parallel computing or HPC

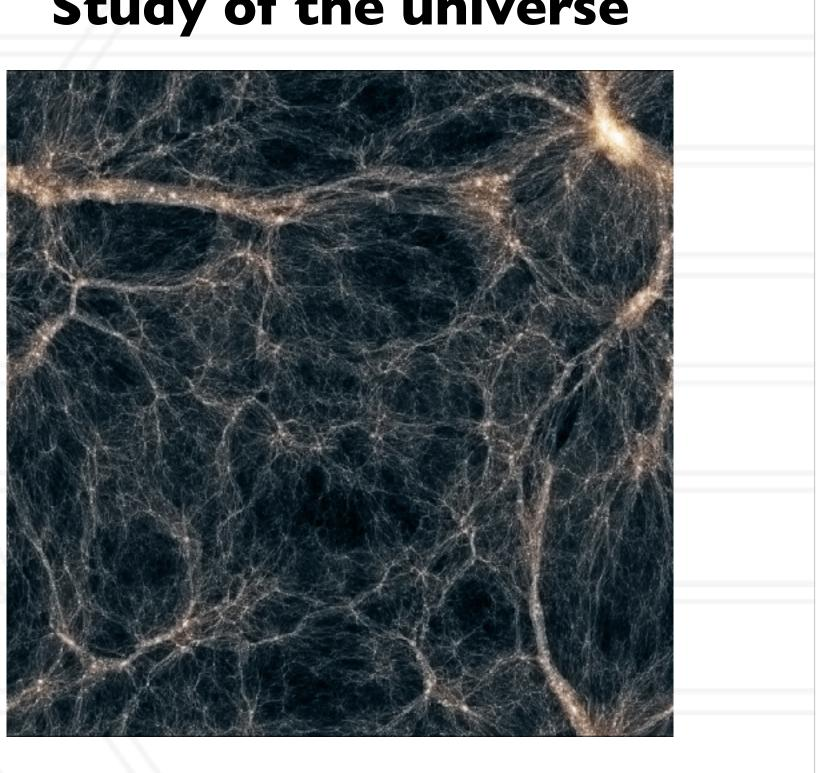
HPC stands for High Performance Computing





Abhinav Bhatele, Alan Sussman (CMSC416 / CMSC616)

Study of the universe



https://www.nas.nasa.gov/SCI4/demos/demo27.html

14

Why do we need parallelism?

- Make some science simulations feasible in the lifetime of humans
- Typical constraints are speed or memory requirements
 - Either it would take too long to do the simulations
 - Or the simulation data would not fit in the memory of a single processor
 - Made possible by using more than one core/processor
- Provide answers in realtime or near realtime



Abhinav Bhatele, Alan Sussman (CMSC416 / CMSC616)

15

Large supercomputers

Top500 list: https://top500.org/lists/top500/2024/06/

	Rank	System	Cores	Rmax (PFlop/s)	Rpeak (PFlop/s)
	1	Frontier - HPE Cray EX235a, AMD Optimized 3rd Generation EPYC 64C 2GHz, AMD Instinct MI250X, Slingshot-11, HPE DOE/SC/Oak Ridge National Laboratory United States	8,699,904	1,206.00	1,714.81
	2	Aurora - HPE Cray EX - Intel Exascale Compute Blade, Xeon CPU Max 9470 52C 2.4GHz, Intel Data Center GPU Max, Slingshot-11, Intel DOE/SC/Argonne National Laboratory United States	9,264,128	1,012.00	1,980.01
	3	Eagle - Microsoft NDv5, Xeon Platinum 8480C 48C 2GHz, NVIDIA H100, NVIDIA Infiniband NDR, Microsoft Azure Microsoft Azure United States	2,073,600	561.20	846.84
	4	Supercomputer Fugaku - Supercomputer Fugaku, A64FX 48C 2.2GHz, Tofu interconnect D, Fujitsu RIKEN Center for Computational Science Japan	7,630,848	442.01	537.21
1	5	LUMI - HPE Cray EX235a, AMD Optimized 3rd Generation EPYC 64C 2GHz, AMD Instinct MI250X, Slingshot-11, HPE EuroHPC/CSC Finland	2,752,704	379.70	531.51



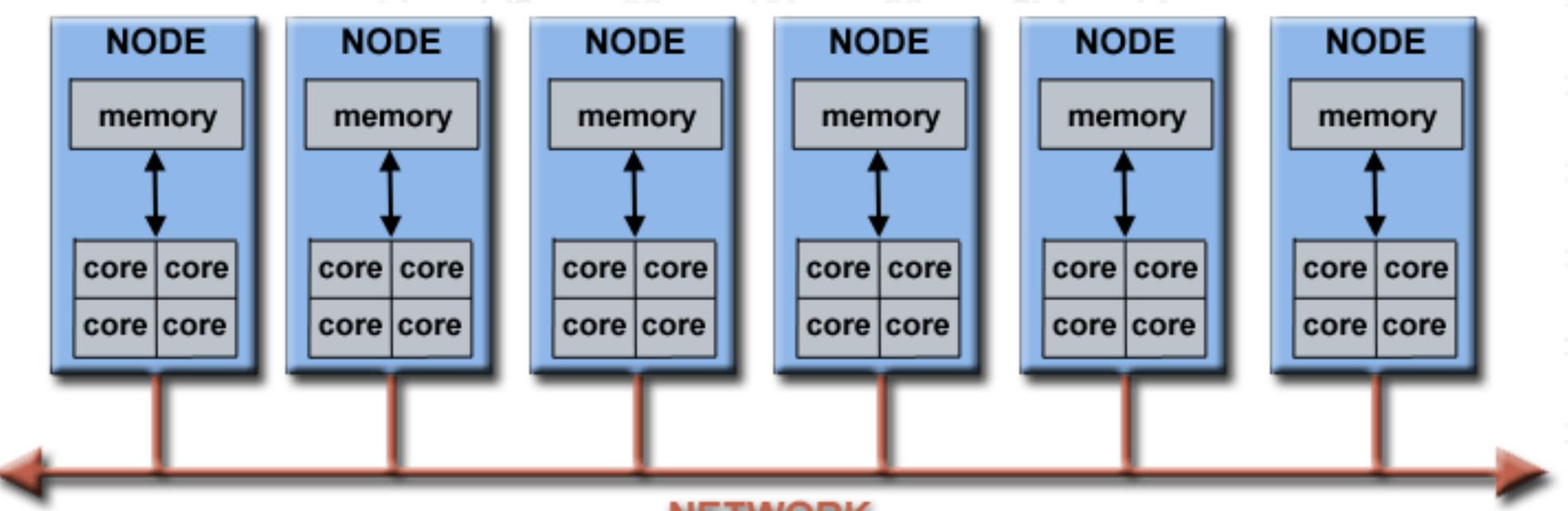


16

https://www.olcf.ornl.gov/frontier

Parallel architecture

• A set of nodes or processing elements connected by a network.





https://computing.llnl.gov/tutorials/parallel_comp

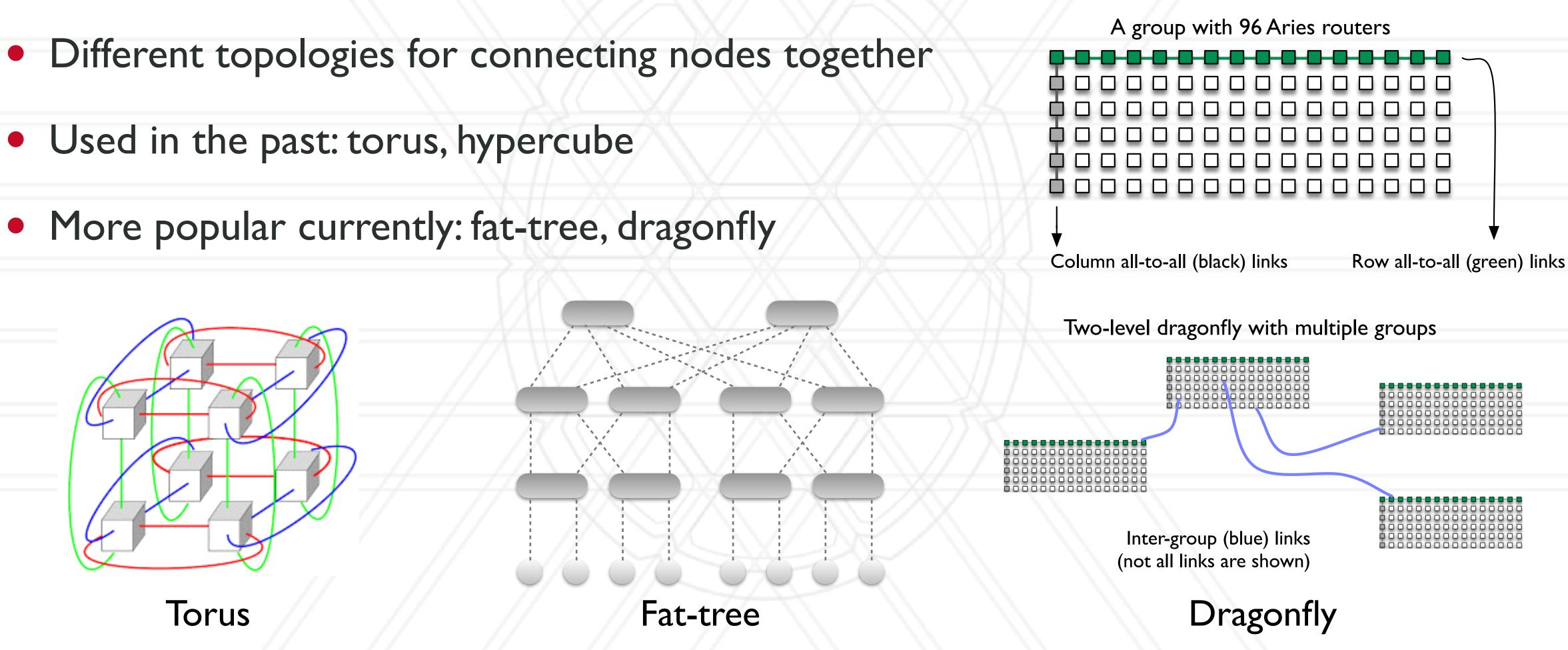






Interconnection networks

- Used in the past: torus, hypercube



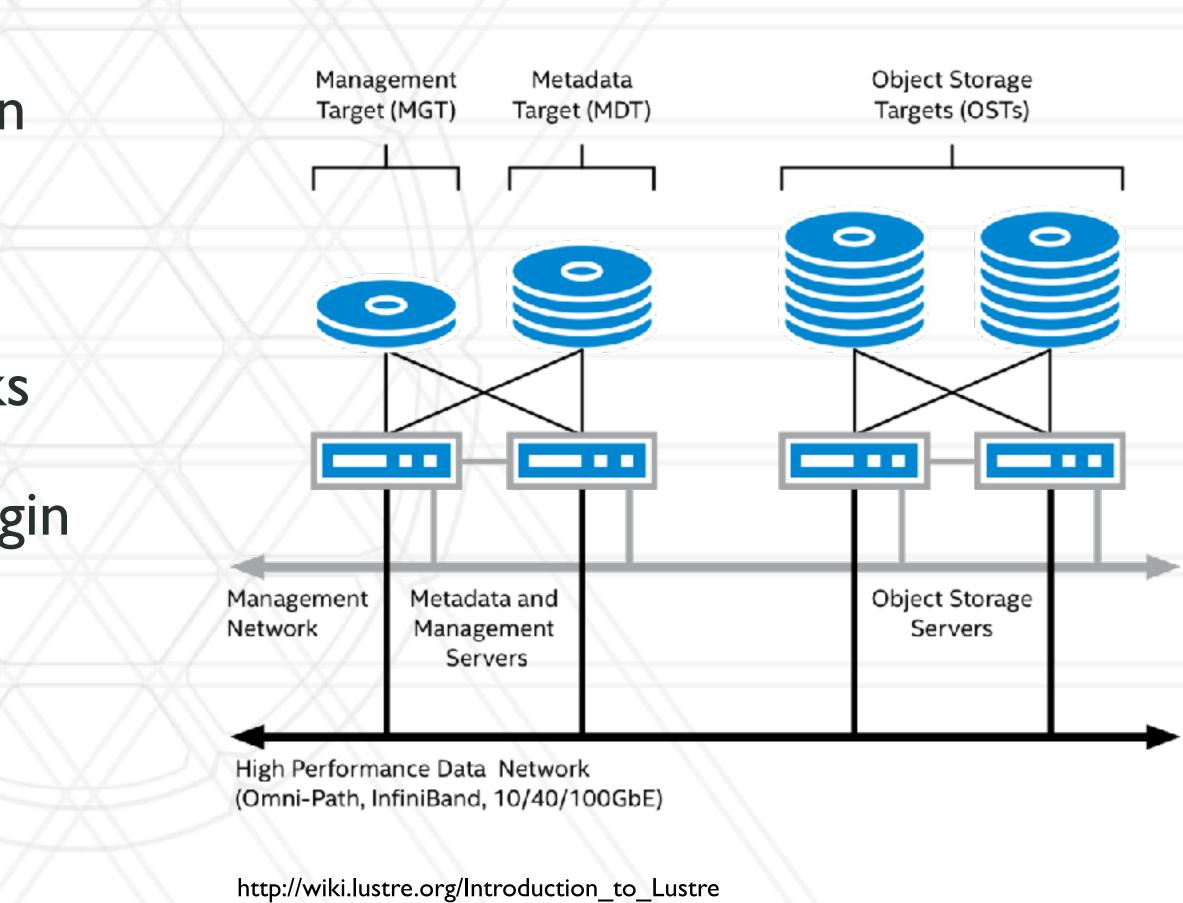


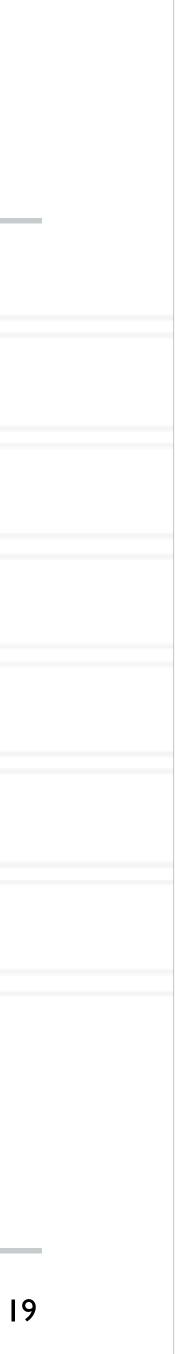


I/O sub-system / Parallel file system

- Home directories and scratch space on clusters are typically on a parallel file system
- Compute nodes do not have local disks
- Parallel filesystem is mounted on all login and compute nodes







System software: models and runtimes

- Parallel programming model
 - Parallelism is achieved through language constructs or by making calls to a library and the execution model depends on the model used.
- Parallel runtime [system]:
 - Implements the parallel execution model
- Shared memory/address-space
 - Pthreads, OpenMP, Chapel
- Distributed memory
 - MPI, Charm



User code

Parallel runtime

Communication library

Operating system



Introduction to Parallel Computing (CMSC416 / CMSC818X)






Announcements

Quiz 0 has been posted on ELMS

• Zaratan accounts have been created for everyone





Getting started with zaratan

- node)
- 20 nodes with four NVIDIA AI00 GPUs (40 GB per GPU)

ssh username@login.zaratan.umd.edu



Abhinav Bhatele, Alan Sussman (CMSC416 / CMSC616)

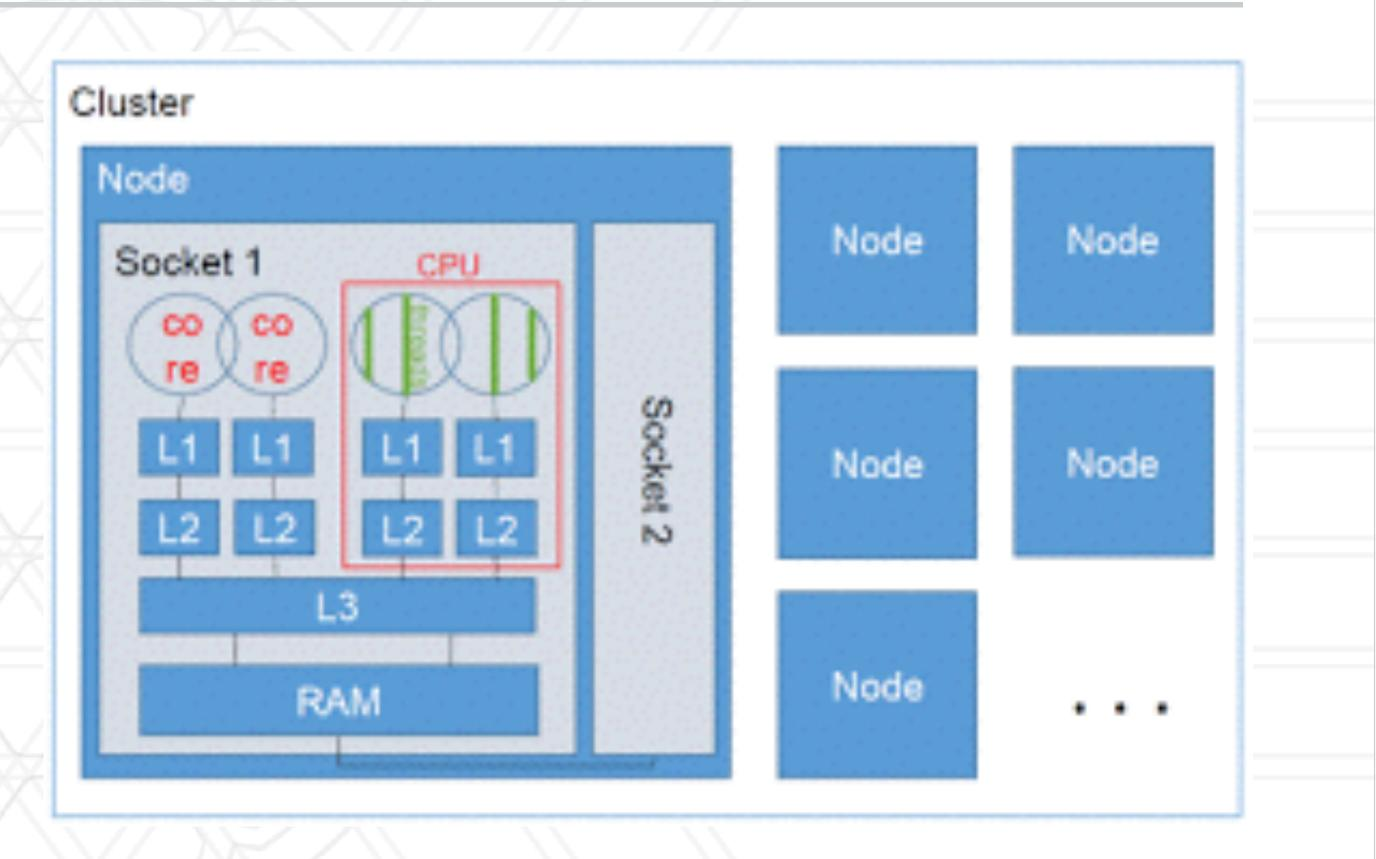
Over 360 nodes with AMD Milan processors (128 cores/node, 512 GB memory/



Cores, sockets, nodes

- Core: a single execution unit that has a private LI cache and can execute instructions independently
- Processor: several cores on a single Integrated Circuit (IC) or chip are called a multi-core processor
- Socket: physical connector into which an IC/chip or processor is inserted.
- Node: a packaging of sockets motherboard or printed circuit board (PCB) that has multiple sockets





https://hpc-wiki.info/hpc/HPC-Dictionary

24

Rackmount servers







25

Rackmount servers







Rackmount server motherboard

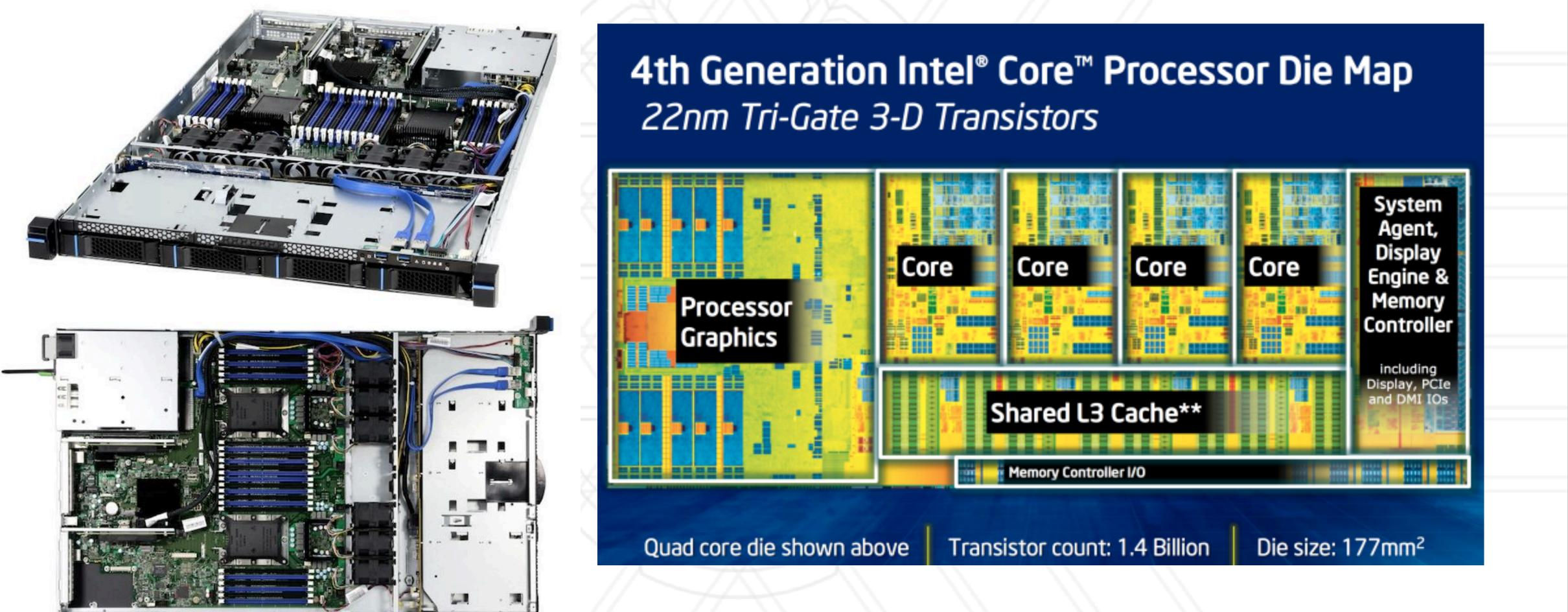


https://www.anandtech.com/show/15924/chenbro-announces-rb13804-dual-socket-1u-xeon-4-bay-hpc-barebones-server https://www.anandtech.com/show/7003/the-haswell-review-intel-core-i74770k-i54560k-tested





Rackmount server motherboard



https://www.anandtech.com/show/15924/chenbro-announces-rb13804-dual-socket-1u-xeon-4-bay-hpc-barebones-server



Abhinav Bhatele, Alan Sussman (CMSC416 / CMSC616)

https://www.anandtech.com/show/7003/the-haswell-review-intel-core-i74770k-i54560k-tested







- HPC systems use job or batch scheduling
- Each user submits their parallel programs for execution to a "job" scheduler



	Job C)ueu	е
		lodes uested	Time Requested
		128	30 mins
2		64	24 hours
3		56	6 hours
4		192	12 hours
5		• • •	• • •
6		• • •	• • •



- HPC systems use job or batch scheduling
- Each user submits their parallel programs for execution to a "job" scheduler
- The scheduler decides:
 - what job to schedule next (based on an algorithm: FCFS, priority-based,)
 - what resources (compute nodes) to allocate to the ready job



lob Queue

	#Nodes Time Requested Requested	
	128 30 mins	
2	64 24 hours	
3	56 6 hours	
4	192 12 hours	
5		
6		



- HPC systems use job or batch scheduling
- Each user submits their parallel programs for execution to a "job" scheduler
- The scheduler decides:
 - what job to schedule next (based on an algorithm: FCFS, priority-based,)
 - what resources (compute nodes) to allocate to t

 Compute nodes: dedicated to each Network, filesystem: shared by all jet



Job Queue

the reac	ly job		#Nodes Requested	Time Requested
ich			128	30 mins
n job		2	64	24 hours
		3	56	6 hours
obs		4	192	12 hours
005		5	• • •	
77 - 3		6		



Compute nodes vs. login nodes

- Compute nodes: dedicated nodes for running jobs
 - Can only be accessed when they have been allocated to a user by the job scheduler
- Service/managements nodes: I/O nodes, etc.



Abhinav Bhatele, Alan Sussman (CMSC416 / CMSC616)

• Login nodes: nodes shared by all users to compile their programs, submit jobs etc.



Supercomputers vs. commodity clusters

- Supercomputer refers to a large expensive installation, typically using custom hardware
 - High-speed interconnect
 - IBM Blue Gene, Cray XT, Cray XC
- shelf) hardware



Abhinav Bhatele, Alan Sussman (CMSC416 / CMSC616)

• Cluster refers to a cluster of nodes, typically put together using commodity (off-the-






Serial vs. parallel code

- Thread: a thread or path of execution managed by the operating system (OS)
 - Threads share the same memory address space
- Process: heavy-weight, processes do not share resources such as memory, file descriptors etc.
- Serial or sequential code: can only run on a single thread or process
- Parallel code: can be run on one or more threads or processes







Scaling and scalable

- Scaling: the action of running a parallel program on I to n processes
 - I, 2, 3, ..., n
 - I, 2, 4, 8, ..., n
- Scalable: A program is scalable if its performance improves when using more resources



Abhinav Bhatele, Alan Sussman (CMSC416 / CMSC616)



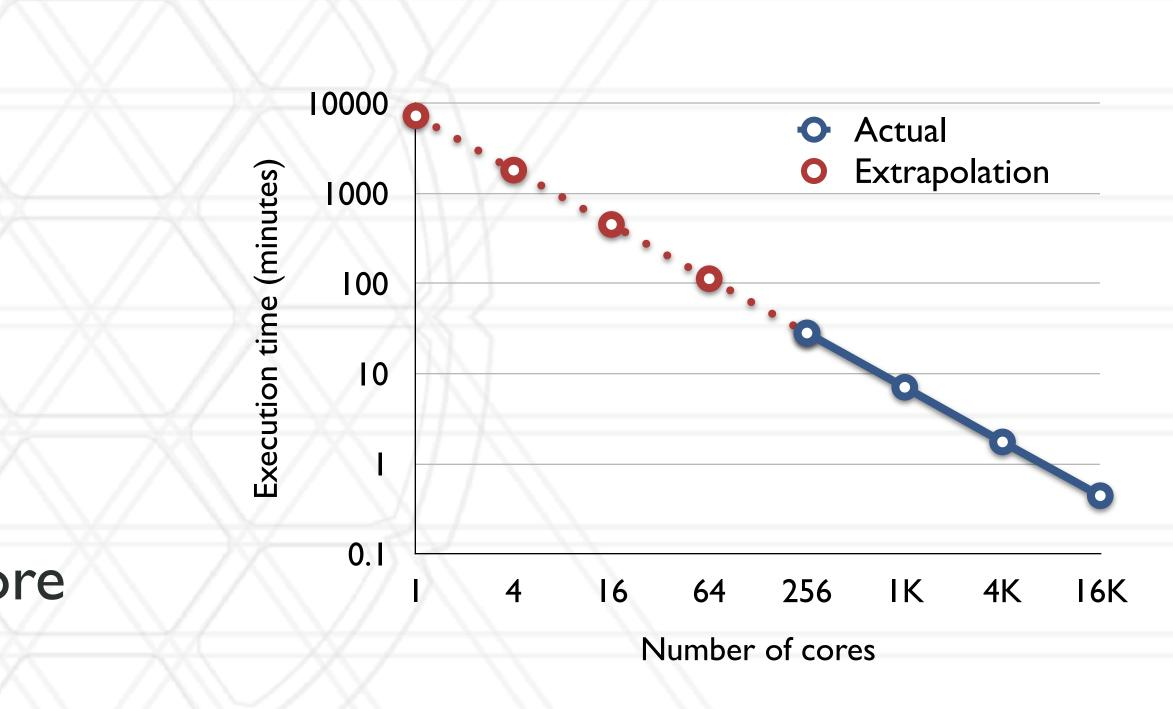
31

Scaling and scalable

- Scaling: the action of running a parallel program on I to n processes
 - I, 2, 3, ..., n
 - I, 2, 4, 8, ..., n
- Scalable: A program is scalable if its performance improves when using more resources







31

Weak versus strong scaling

- threads)
 - Sorting n numbers on 1 process, 2 processes, 4 processes, ...
- run on more resources
 - Sorting n numbers on I process
 - 2n numbers on 2 processes
 - 4n numbers on 4 processes



Abhinav Bhatele, Alan Sussman (CMSC416 / CMSC616)



• Strong scaling: Fixed total problem size as we run on more resources (processes or

• Weak scaling: Fixed problem size per process but increasing total problem size as we

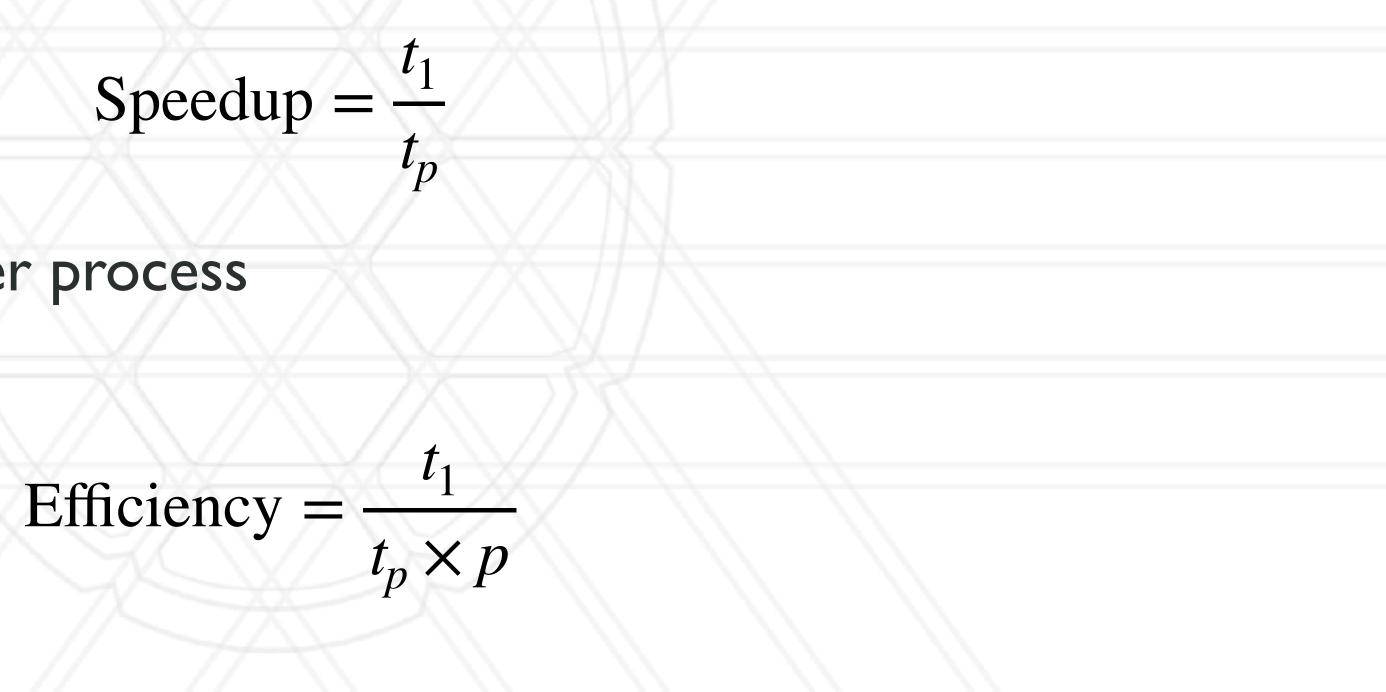


Speedup and efficiency

• (Parallel) Speedup: Ratio of execution time on one process to that on p processes

(Parallel) efficiency: Speedup per process



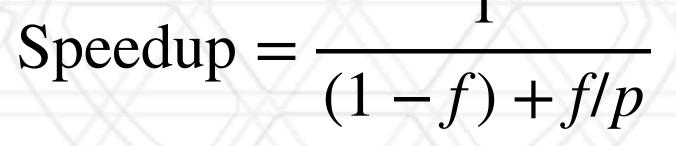




- Speedup is limited by the serial portion of the code
 - Often referred to as the serial "bottleneck" the portion that cannot be parallelized
- Lets say only a fraction f of the program (in terms of execution time) can be parallelized on p processes





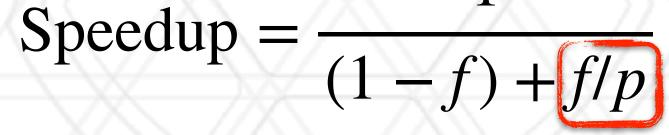




- Speedup is limited by the serial portion of the code
 - Often referred to as the serial "bottleneck" the portion that cannot be parallelized
- Lets say only a fraction f of the program (in terms of execution time) can be parallelized on p processes

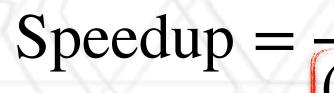




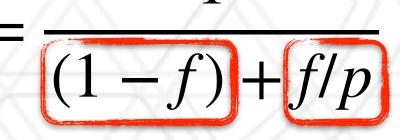




- Speedup is limited by the serial portion of the code
 - Often referred to as the serial "bottleneck" the portion that cannot be parallelized
- Lets say only a fraction f of the program (in terms of execution time) can be parallelized on p processes









```
fprintf(stdout,"Process %d of %d is on %s\n",
   myid, numprocs, processor_name);
fflush(stdout);
```

```
if (myid == 0)
startwtime = MPI Wtime();
```

```
MPI Bcast(&n, 1, MPI INT, 0, MPI COMM WORLD);
```

```
h = 1.0 / (double) n;
sum = 0.0;
/* A slightly better approach starts from large i and works back */
for (i = myid + 1; i <= n; i += numprocs)</pre>
x = h * ((double)i - 0.5);
sum += f(x);
mypi = h * sum;
MPI_Reduce(&mypi, &pi, 1, MPI_DOUBLE, MPI_SUM, 0, MPI_COMM_WORLD);
```



Abhinav Bhatele, Alan Sussman (CMSC416 / CMSC616)

Speedup =
$$\frac{1}{(1-f) + f/p}$$

Total time on | process = 100s Serial portion = 40sPortion that can be parallelized = 60s $f = \frac{60}{100} = 0.6$ Speedup = $\frac{1}{(1 - 0.6) + 0.6/p}$



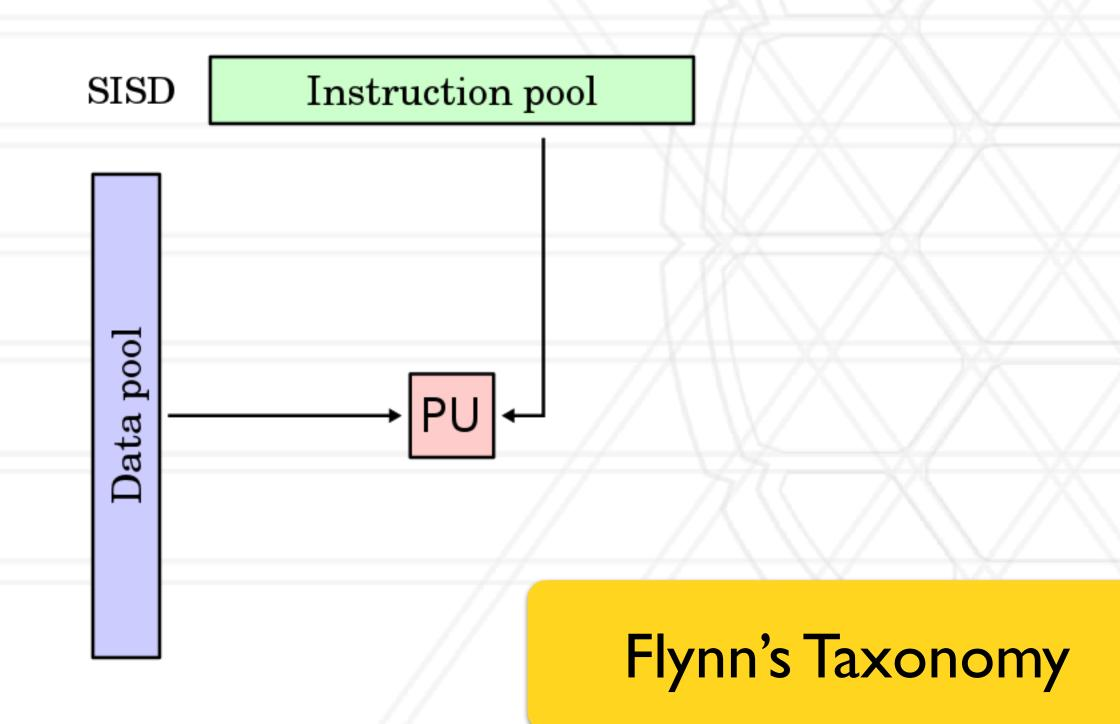
Communication and synchronization

- Each process may execute serial code independently for a while
- When data is needed from other (remote) processes, messaging is required
 - Referred to as communication or synchronization (or MPI messages)
- Intra-node communication: among cores within a node
- Inter-node communication: among cores on different nodes connected by a network
- Bulk synchronous programs: All processes compute simultaneously, then synchronize (communicate) together



36

SISD: Single Instruction Single Data

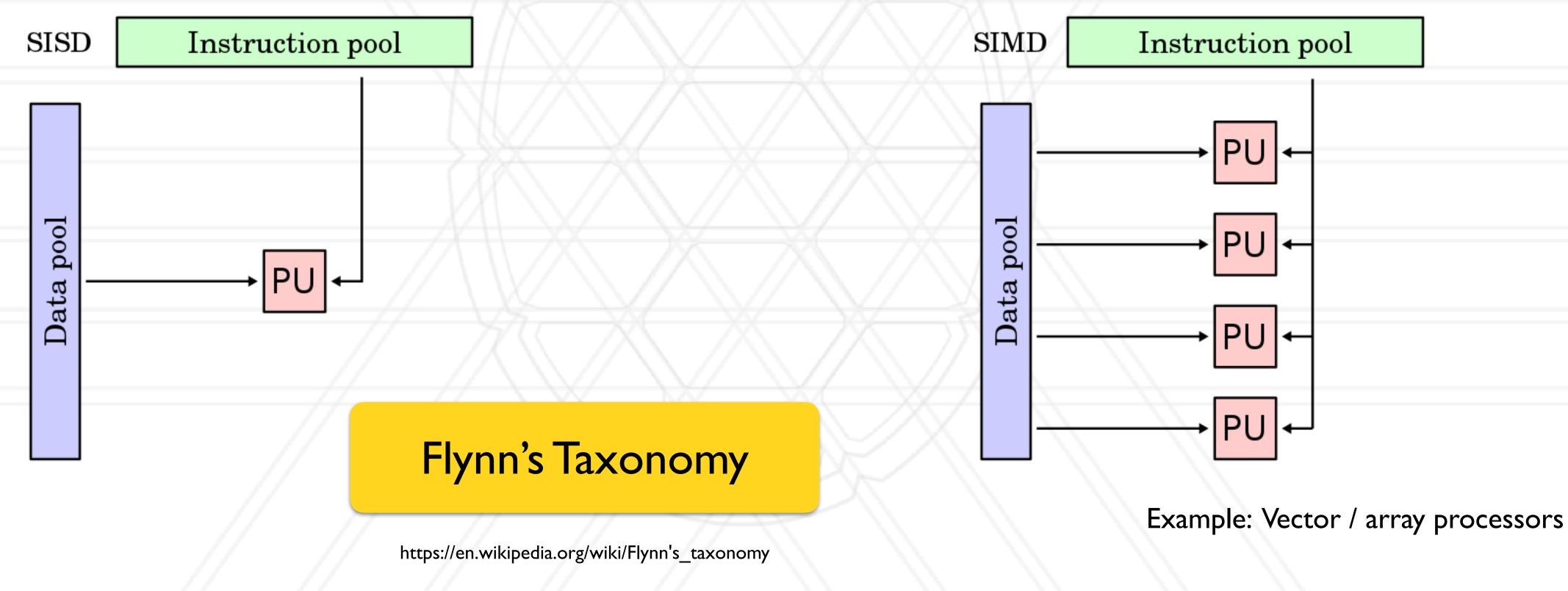


https://en.wikipedia.org/wiki/Flynn's_taxonomy





SISD: Single Instruction Single Data

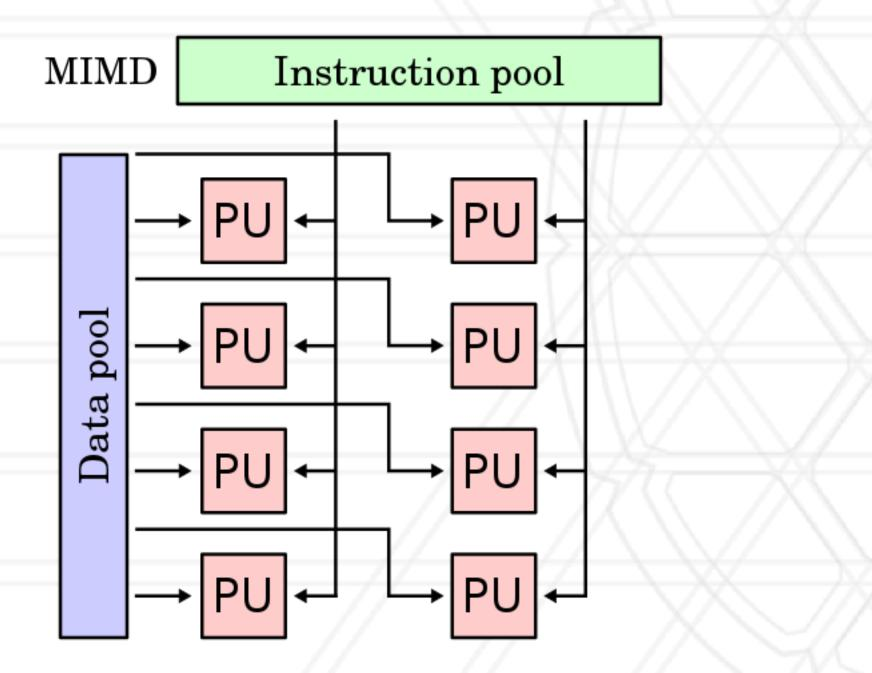




SIMD: Single Instruction Multiple Data



MIMD: Multiple Instruction Multiple Data

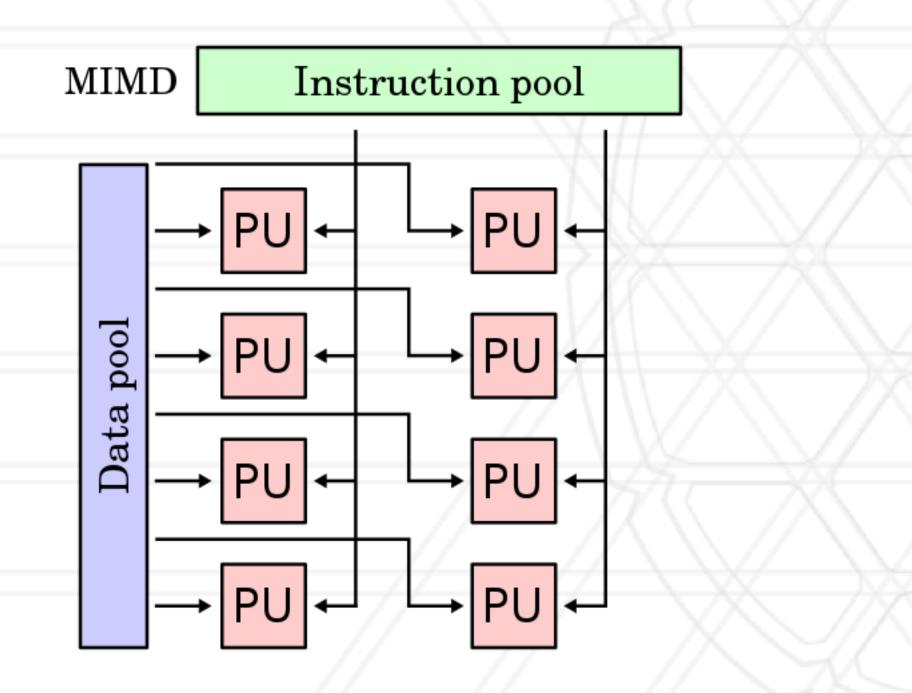




a	



MIMD: Multiple Instruction Multiple Data





- Two other variations
- SIMT: Single Instruction Multiple Threads
 - Threads execute in lock-step
 - Example: GPUs
- SPMD: Single program Multiple Data
 - All processes execute the same program but act on different data
 - Enables MIMD parallelization







UNIVERSITY OF MARYLAND